### SPASMOLYTIC ACTIVITY OF SOME NEWER QUINAZOLONES

By

P.R. Dua.\* R.P. Kohli, R. Kumar and K.P. Bhargava

Upgraded Department of Pharmacology and Therapeutics, K.G. Medical College. Lucknow

The quinazolones were first reported as central nervous system depressants by Gujral et al. (3). The spasmolytic property of methaqualone (2-methyl-3-0-tolyl quinazolone) has been reported by Malhotra et al (5) on the isolated ileum of rabbit and guinea pig, isolated non-gravid uteri of guinea pig and rat and isolated tracheal chain preparation of dog. Marked bronchodilator activity of 6-7 benzoquinazolone has been reported out of a series of 22 compounds tested on bronchial musculature of the guinea pig. The 6-7 benzoquinazolone was isolated from the leaves of Adhatoda vasica Nees which chemically has been shown to be identical with hydroxy trimethylene-4-quinazolone (6). Kar et al (4) have also reported the spasmolytic activity of series of 3 substituted quinazolones, quinazolothiones and their quarternary salts on guinea pig ileum.

In this paper seven quinazolone compounds have been studied for their effect on isolated ileum prepraration. Other pharmacological properties of these compounds have been reported elsewhere (1). Table I shows the chemical structure and melting points of the compounds tested.

TABLE I

| SI.<br>No. | Code No. | Chemical Structure                                 | M.P.  | Parent structure  R <sub>1</sub> R <sub>2</sub> R <sub>3</sub> |
|------------|----------|--|-------|--|
| 1          | PQZ-1    | 2-Methyl-3-(isopropyl) quinazolone Hcl.            | 263°C | -CH(CH <sub>3</sub> ) <sub>2</sub> HCL                         |
| 2          | PQZ-2    | 2 Methyl-3-(n-butyl) quinazolone Hcl.              | 208°C | C <sub>4</sub> H <sub>9</sub> Hcl.                             |
| 3          | PQZ-3    | 2 Methyl-3-(hydroxy ethyl) quainazolone Hcl.       | 195°C | CH <sub>2</sub> . CH <sub>2</sub> . OH. Hcl.                   |
| 4          | PQZ-4    | 2 Methyl-3-(2-pyridyl) quinazolone                 | 164°C |  |
| 5          | PQZ-5    | 2 Methyl-3-(4-pyridyl) quinazolone                 | 144°C |  |
| 6          | PQZ-6    | 2 Methyl-3-(anilino) quinazolore                   | 203°C | -MR  |
| 7          | PQZ-7    | 2 Methyl-3-(2, 5 dimethyl phenyl) quinazolone Hcl. | 216°C | CH <sub>5</sub>  |

<sup>\*</sup>Present address-Scientist, Central Drug Research Institute, Lucknow

### MATERIALS AND METHODS

In our study Dale's isolated organ bath having capacity of 70 ml filled with tyrode stion was used. The temperature of the inner bath was kept constant at 37°C. The solution was continuously aerated. A piece of ileum 6 cm long removed from a freshly killed rabbit suspended in the bath. The lever was carefully weighed with plasticine so that only substitute increases in tension in the gut were required to move it. Sufficient time was allowed for the to stabilize after which a control record of normal movement was taken on the smoked due. In no case more than 1 ml of the solution of the compound or spasmogenic agent was added to the compounds was tested on the normal motility and tone of the ileum and also one spasm induced by acetylcholine  $(1 \times 10^{-7} gm/ml)$ , histamine  $(2 \times 10^{-7} gm/ml)$ , serotonin  $(2 \times 10^{-1} gm/ml)$ , and barium chloride  $(7.1 \times 10^{-7} gm/ml)$  respectively. The compounds have stimulant effect on the ileum were studied to see if the responses produced by the agents could be blocked by tetraethyl ammonium  $(1 \times 10^{-5} gm/ml)$ , mepyramine  $(1 \times 10^{-8} gm/ml)$ .

### RESULTS

All the compounds except PQZ-5 decrease the normal tone and spontaneous motility the rabbit's ileum. These compounds antagonise the spasmogenic activity of acetylcholic  $(1 \times 10^{-7} gm/ml)$ , histamine  $(2 \times 10^{-7} gm/ml)$ , serotonin  $(2 \times 10^{-7} gm/ml)$  and barium chloride  $(1 \times 10^{-7} gm/ml)$ . The results are summarized in Table II.

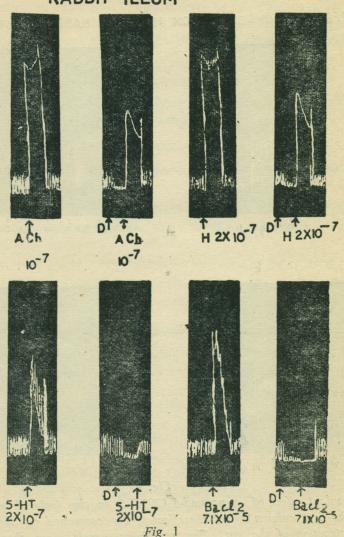
TABLE II

| No.     | Compound           | Dose<br>G/ml       | Sponta-<br>neous<br>motility | Tone        | Ach 1×10-7<br>G/m! | Hist 2×10-7 G/ml   | Serotoninn<br>2×10-7<br>G/ml | Berian<br>chlorid<br>7.1xl |
|---------|--------------------|--------------------|------------------------------|-------------|--------------------|--------------------|------------------------------|----------------------------|
| 4 miles | PQZ-1              | 5x10 <sup>-5</sup> | +                            | + 570       | +++                | +++                | +++                          | +++                        |
| 2       | PQZ-2              | 1x10 <sup>-5</sup> | +                            | +           | +                  | +                  | +                            | +                          |
|         |                    | 5×10 <sup>-5</sup> | +                            | +.          | +++                | +++                | +++-                         | ++                         |
| 3       | PQZ-3              | 1x10 <sup>-5</sup> | eas + 13                     | et et toern | to 4,000           | oci)+ival          | 24.5+                        | +                          |
|         | .tan,ma            | 5x10 <sup>-5</sup> | +<br>to                      | + 1 c       | +1-10              | (a)- <b>+</b> [v]= | + \$                         | +                          |
| 4       | PQZ-4              | 1x10-5             | 181 ++                       | ++          | +                  | +                  | +                            | +                          |
|         |                    | 5x10-5             | +                            | +           | +                  | +                  | +                            | +                          |
| 5       | PQZ-6              | 1x10 <sup>-5</sup> | +                            | +           | +                  | +                  | +                            | +                          |
|         |                    | 5x10 <sup>-5</sup> | +                            | +           | +<br>to            | +<br>to            | +<br>to                      | +<br>to                    |
| 6       | PQZ-7              | 1x10 <sup>-5</sup> | +                            | +           | +++                | +++                | +++                          | ++                         |
|         | Towns of Summer of | 5x10 <sup>-5</sup> | +                            | +           | +<br>to<br>+++     | +<br>to<br>+++     | +<br>to<br>+++               | +<br>to<br>++              |

Showing effect of compounds having spasmolytic activity on the isolated rabbits ileum + = reduction + + = marked reduction + + = complete abolition.

Figure I demonstrates the effect of the compound PQZ-6 on the spasmogenic activity of acetylcholine, histamine, serotonin and barium chloride.

# EFFECT OF COMPOUND-6 ON ISOLATED RABBIT ILEUM




Effect of compound 6 (PQZ-6) on the spasm induced by acetylcholine (Ach), Histamine (H), Serotonin (5-HT) and barium chloride (Bacl2).

Compound PQZ-5 in concentrations of  $5 \times 10^{-5} gm/ml$  causes marked increase in the an litude and slight increase in the tone. This stimulant effect is not prevented by pretreatments tetraethyl ammonium  $(1 \times 10^{-5} gm/ml)$ , mepyramine  $(1 \times 10^{-8} gm/ml)$  and atropine  $(1 \times 10^{-8} gm/ml)$ gm/ml). Fig. 2 demonstrates the stimulant effect of compound PQZ-5 on the isolated is preparation of rabbit and the effect of the drug after pretreatement with tetraethyl ammoning menyramine and atropine respectively.

## EFFECT OF COMPOUND-5 ON ISOLATED RABBIT ILEUM





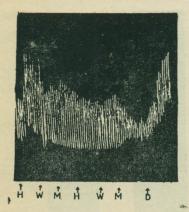
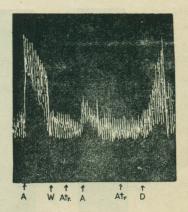


Fig. 2



Showing the stimulant effect of compound-5 (PQZ-5) on the isolated rabbit's lileum. I upper panel in the first column shows the effect of the compound on the normal tone a amplitude of contraction of the gut. The remaining panels show that the effect of the compound is not bloked by tertraethylammonium (TEA), Mepyramine (M) and atropine (A respecitvely.

#### DISCUSSION

In this study all the compounds except PQZ-5 possess a marked suppressive effect on the amplitude of contraction and tone of the smooth muscle. Concentration of  $5 \times 10^{-5}$  gm/ml of the compounds were sufficient to reduce the amplitude of contraction and the tone of the smooth muscle. The spasmogenic effect of acetylcholine, histamine, serotonin and barium chloride was either reduced or abolished with a concentration of  $5 \times 10^{-5}$  gm/ml of the compounds. The depressant effect of these compounds appears to be of non-specific nature. The spasmolytic activity of methaqualone has already been reported by Malhotra et al (5). Our findings are also in conformity with those of Kar et al (4) who have studied some 3 substituted quinazolones and found them to possess a non-specific depressant effect on the smooth muscle.

We have not studied the effect of these compounds on the bronchial musculature. Since compounds POZ-4 & 6 have at the same time antitussive activity in cat (2), it is worth while to study these compounds for their effect on the bronchial musculature. A bronchodilator activity in these compounds, if present, will be an extra advantage.

### SUMMARY

- (i) Seven quinazolone compounds have been tested for their effects on the isolated ileum preparation of rabbit.
- (ii) Six of the seven compounds tested have a non-specific suppressant effect on the isolated ileum preparation of rabbit. Only compound PQZ-5 has a stimulant effect which is also of non-specific nature.
- (iii) Compounds PQZ-4 and 6 besides having suppressant effect on the isolated ileum preparation also have antitussive activity. A study of the effect of these two compounds on the bronchial musculature is indicated.

### REFERENCES

- I. Dua, P.R. Pharmacological Screening of Some Newer Quinazolones. M.D. Thesis, Lucknow University, 1964.
- 2. Dua, P.R., R.P. Kohli and K.P. Bhargava. Antitussive Activity of Some 2.3 disubstituted Quinazolones. Ind. J. Med. Res, 55:55, 1967.
- 3. Gujral, M.L., R.P. Kohli and P.N. Saxena. A preliminary Report on Some New Synthetic Hypnotics. Ind. Jour. Physiol. & Pharmacol. 2:29, 1955.
- 4. Kar, K., R.N. Sur and N.N. De. Spasmolytic Activity of 3-substituted-4-quinazolone Derivatives. Ind. J. Physiol. & Pharmacol. 7:193, 1963.
- 5. Malhotra, J.C., R.P. Kohli, K.N. Sareen, K. Kishore, M.K.P. Amma and M.L. Gujral. Pharmacological Study of 2-Methyl-3-orthotolyl quinazol-4-one (OZ-2) Ind. J. Med. Sci. 14:501, 1956.
- 6. Mehta, D.R.—Ind. Patent No. 64603, 1958.